

# Experimental Study on the Durability of Polyester Resin Concrete

Gangadhar S<sup>1</sup>, Dakshayini R S<sup>2</sup>, Dr. B.P. Annapurna<sup>3</sup>

Assistant Professor<sup>1</sup>, Research Scholar<sup>2</sup>, Professor<sup>3</sup>

Department of Civil Engineering

St. Martin's Engineering College, Hyderabad India<sup>1</sup>, Bangalore University, Karnataka India<sup>2, 3</sup> Corresponding Authors' Email id: - gangadharsajjanshetty13@gmail.com<sup>1</sup>, dakshayinirs@gmail.com<sup>2</sup>, annapurna2124@gmail.com<sup>3</sup>

#### Abstract

The effect of polyester resin on durability of concrete is been studied for varying percentages of resin from 10% to 100% by volume of coarse aggregate, with a variation of 10% (10%, 20%, 30%, 40%, 50%, 60%, 70%, 80%, 90% and 100%). The properties of polyester resin concrete have been studied for durability. The grade of concrete considered is M30. Tests are being carried out as per recommended procedures of relevant code. The results are compared with conventional concrete. It has been found that with the replacement of coarse aggregate by polyester resin varying percentage of resin from 10% to 100%, the weight of polyester resin concrete reduces varying from 2% to 23.8%. The durability of polyester resin is tested for chemical resistance of sulphate, chloride acid.

**Keywords**: - Polyester resin, Polyester resin concrete (PRC), conventional concrete, durability.

#### **INTRODUCTION**

In the world, all countries are racing to be on the list of developed countries. To become a developed country, the main contribution is from the construction industry as the infrastructure plays an important role, due to this the consumption of construction material like cement mint coarse aggregate fine aggregate are also increasing in the meantime the cost of construction material will also increase. To maintain the economic balance in the construction industry, it is important to search for some alternatives for construction materials. In the present study alternative used is Polyester resin as



a replacement for coarse aggregate. The naval industry uses polyester resin in large quantities; the ships and yachts are built-in composites that intern uses polyester resin.

Polyester resin is liquid with a pale colour and high viscosity, and it consists of a solution of polyester in a monomer, which is commonly styrene. To reduce the viscosity of polyester resin, styrene can be added up to 50%, which makes it easy for handling. Also, styrene helps polyester resin to change from solution to gel form by cross-linking the molecular chains of the polyester without producing any byproduct. As the polyester resin changes to gel form, it can be moulded into any shape without any external pressure. Hence these called low-pressure resins. The are limitation of this polyester resin is that it cannot be preserved in gel form for a long time as it turns to a solid-state.

# NEED FOR THE PRESENT WORK

The research work is carried out to produce the sustainable concrete by replacing natural coarse aggregate with polyester resin concrete mix proportion for M30 grade concrete with polyester resin as coarse aggregate is obtained by trial mix method once attaining the desired strength casting of the specimen was carried out with a varying percentage of polyester resin from 10 % to 100% and tested at 28 days of curing period. The concrete was tested for 2.5% and 5% solution of suphate, chloride and acid, respectively.

#### **OBJECTIVE**

Knowing the properties of windmill waste polyester resin, which will act as good coarse aggregate material, the present study focuses on replacing 100% of coarse aggregate with polyester resin in concrete. In this research work, the main findings are the strength and durability properties of polyester resin concrete.

#### EXPERIMENTAL INVESTIGATION

Experimental work is carried out to investigate the strength and durability properties of polyester resin concrete.

# Materials

- Cement- Ordinary Portland cement of 53 grade, specific gravity-3.15.
- Fine aggregate- Locally available manufactured sand conforming to grading zone II of IS 383-1970 and specific gravity -2.65.
- Coarse aggregate- Locally available crushed granite stones of size passing through 20mm sieve and retained on 4.75mm sieve.
- 4. Water- Ordinary portable water.



- 5. **Polyester resin-** The material is obtained from windmill waste.
- 6. **Chemicals-** Magnesium sulphate, Sodium chloride and Sulphuric acid.



Figure 1: Polyester Resin

# **Mix Proportions**

For the present study, concrete of grade M30 is adopted. The mix design obtained is 1:1.57:2.15 as per the standard procedure as outlined in IS 10262:2009.

# Quantities of Different Materials Required

The quantities of different materials such as cement, fine aggregate, coarse aggregate, polyester resin& water for M30 grade concrete, considering for 1m<sup>3</sup>, have been tabulated as mentioned in Table 1.

	Percentage of Resin	Cement	Fine aggregate	Coarse aggregate	Water	Polyester
Designation	(%)	(Kg)	(Kg)	(Kg)	(lts)	Resin (Kg)
CC	0	414	652.23	1089.20	186.0	0
R1	10	414	652.23	980.28	186.0	52.96
R2	20	414	652.23	871.36	186.0	105.92
R3	30	414	652.23	762.44	186.0	158.88
R4	40	414	652.23	653.52	186.0	211.84
R5	50	414	652.23	544.6	186.0	264.82
R6	60	414	652.23	435.68	186.0	331.26
R7	70	414	652.23	326.76	186.0	397.23
R8	80	414	652.23	217.84	186.0	463.43
R9	90	414	652.23	108.92	186.0	529.64
R10	100	414	652.23	0	186.0	595.85

Table 1: Quantities of Materials required per m<sup>3</sup> of Concrete



#### **Casting and Curing of Specimens**

The size of the cubes cast is 150mm x 150mm x 150mm.

Specimens	<b>R1</b>	R2	R3	R4	R5	<b>R6</b>	<b>R7</b>	<b>R8</b>	<b>R9</b>	R10	Total
Cube	24	24	24	24	24	24	24	24	24	24	240

#### **Testing of Cubes**

After the completion of the curing period in water, concrete cubes are again cured in a solution of 2.5% and 5% solution of sulphate chloride and acid.

# 5. RESULTS AND DISCUSSIONS

The test results obtained are tabulated in Tables 3 to 5. The table contains the average values of compressive strengths of concrete specimens after 28 days of normal curing followed by chemical curing.

curea for 28 days in 2.5 % chemical solution									
				2.5% MgSO <sub>4</sub>		2.5%NaCl		$2.5\%H_2SO_4$	
	Type of mix	% Resin	CC	Compression strength (MPa)	% decrease in strength	Compression strength (MPa)	% decrease in strength	Compression strength (MPa)	% decrease in strength
CC	CC	0	44.6	42.56	4.57	43.95	1.45	33.33	25.26
	R1	10	43.7	41.63	4.73	42.98	1.64	28.88	33.91
7	R2	20	33.03	31.83	3.63	32.65	1.15	25.33	23.31
POLYESTER RESIN CONCRETE	R3	30	32.73	31.21	4.64	31.95	2.38	23.11	29.39
	R4	40	31.25	29.52	5.53	30.42	2.65	22.66	27.48
	R5	50	27.10	25.45	6.08	26.35	2.76	20.88	22.95
	R6	60	24.74	22.95	7.23	23.87	3.51	20.00	19.15
	R7	70	24.74	22.85	7.63	23.85	3.59	20.44	17.38
	R8	80	24.14	22.63	6.25	23.35	3.27	19.55	19.01
	R9	90	22.67	21.23	6.35	21.75	4.05	19.11	15.70
	R10	100	18.21	17.62	3.23	17.41	4.39	15.11	17.02

Table 3: Compressive Strength of conventional concrete and polyester resin concrete cubescured for 28 days in 2.5% chemical solution



# Table 4: Compressive Strength of conventional concrete and polyester resin concrete cubes

	Type of mix	% Resin	СС	5% MgSO <sub>4</sub>		5%NaCl		$5\%H_2SO_4$	
				Compression strength (MPa)	% decrease in strength	Compression strength (MPa)	% decrease in strength	Compression strength (MPa)	% decrease in strength
CC	CC	0	44.6	41.85	6.16	43.58	2.28	31.11	30.24
	R1	10	43.7	40.35	7.66	42.39	2.99	29.33	32.88
Z	R2	20	33.03	30.95	6.29	32.14	2.69	23.55	28.70
RESIN TE	R3	30	32.73	30.12	7.97	31.26	4.49	20.44	37.54
RE TE	R4	40	31.25	28.35	9.28	29.87	4.41	19.11	38.84
ER	R5	50	27.10	24.35	10.14	25.89	4.46	19.11	29.48
POL YESTER RE CONCRETE	R6	60	24.74	21.63	12.5	23.19	6.26	18.66	24.57
	R7	70	24.74	21.96	11.2	23.01	6.99	17.77	28.17
	R8	80	24.14	21.87	9.4	22.74	5.79	16	33.71
Ā	R9	90	22.67	20.35	10.23	20.96	7.54	15.11	33.34
	R10	100	18.21	16.86	7.41	16.23	10.87	11.11	38.98

# cured for 28 days in 5% chemical solution

# Sulphate Attack

The compressive strength test is conducted on a specimen of size 150mm x 150mm x 150mm. Compressive strength is recorded for 28 days of normal curing followed by curing in 2.5% and 5% solution of sulphate.

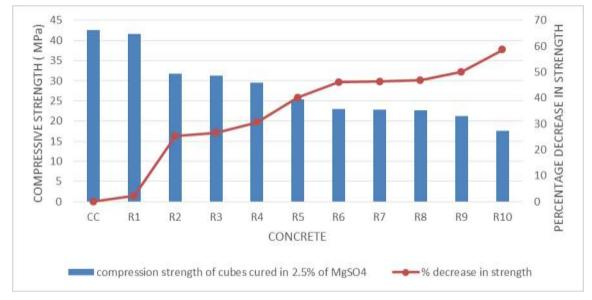


Fig. 2: Compressive Strengths of conventional concrete and polyester resin concrete cubes cured in 2.5% solution of MgSO<sub>4</sub>

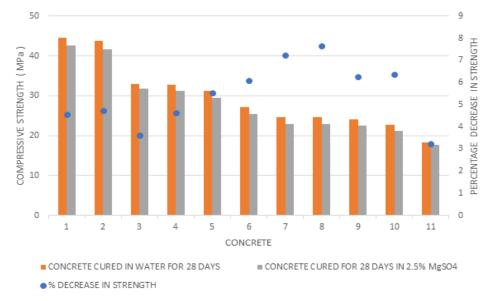


Fig. 3: Comparison of Compressive Strengths of concrete cubes cured in water and in 2.5% solution of MgSO<sub>4</sub>

A marginal decrease in strength of conventional concrete and polyester resin concrete for 10% to 100% replacement of CA by polyester resin concrete cured in 2.5% solution of MgSO<sub>4</sub> is observed. The reduction for 10% to 100% variation of polyester resin is less than 10%. However, up to 20%, it shows a marginal decrease of 3.63%. The maximum decrease in compressive strength is observed for 70% replacement of coarse aggregate by polyester resin concrete of 7.63%.

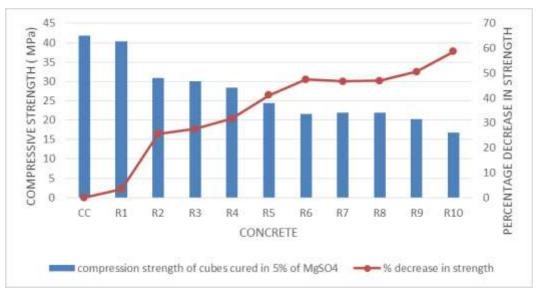


Fig. 4: Compressive Strengths of conventional concrete and polyester resin concretes cubes cured in 5% solution of MgSO<sub>4</sub>

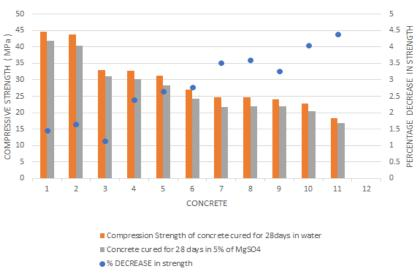
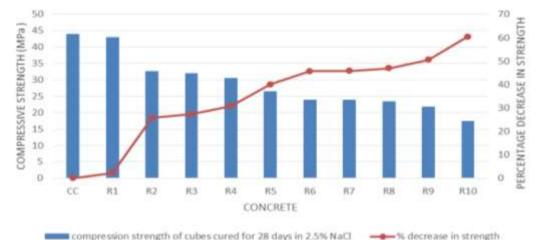


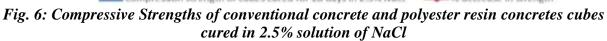
Fig. 5: Comparison of Compressive Strengths of concrete cubes cured in water and in 5% solution of MgSO<sub>4</sub>

Marginal decrease in strength of conventional concrete and polyester resin concrete for 10% to 100% replacement of CA by polyester resin concrete cured in 5% solution of MgSO4is observed. The reduction for 10% to 100% variation of polyester resin is less than 13%. However, up to 20%, it is a marginal decrease of 6.29%. The maximum decrease in compressive strength is observed for 60% replacement of CA by polyester resin concrete of 12.5%.

# **Chloride Attack**

The compressive strength test is conducted on a specimen of size 150mm x 150mm x 150mm. Compressive strength is recorded for 28 days of normal curing followed by curing in 2.5% and 5% solution of chloride.







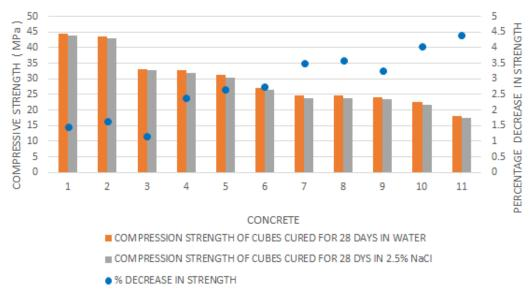


Fig. 7: Comparison of Compressive Strengths of normal concrete cubes and cubes cured in 2.5% NaCl solution

A marginal decrease in strength of conventional concrete and polyester resin concrete for 10% to 100% replacement of CA by polyester resin concrete cured in 2.5% solution of NaCl is observed. The reduction for 10% to 100% variation of polyester resin is less than 5%. However, for 20%, it is a marginal decrease of 1.15%. The maximum decrease in compressive strength is observed for 100% replacement of CA by polyester resin concrete of 4.39%.

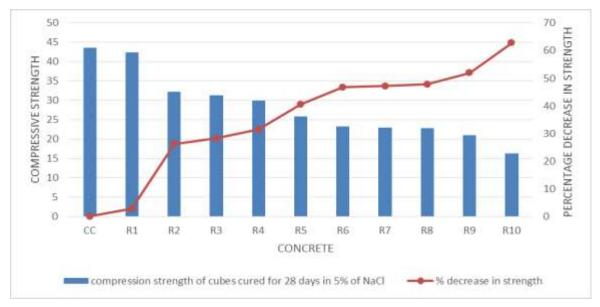


Fig. 8: Compressive strengths of conventional concrete and polyester resin concrete cubes cured in 5% solution of NaCl

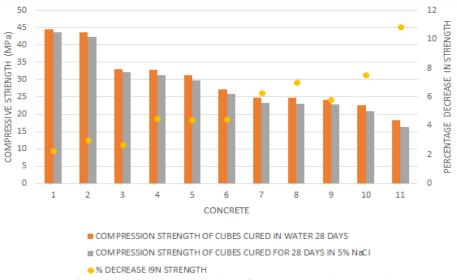


Fig. 9: Comparison of Compressive Strengths of concrete cubes cured in water and in 5% solution of NaCl

A marginal decrease in strength of conventional concrete and polyester resin concrete for 10% to 100% replacement of CA by polyester resin concrete cured in 5% solution of NaCl is observed. The reduction for 10% to 100% variation of polyester resin is less than 11%. However, for 20%, it is a marginal decrease of 2.69%. The maximum decrease in compressive strength is observed for 100% replacement of CA by polyester resin concrete of 10.87%.

#### Acid Attack

The compressive strength test is conducted on a specimen of size 150mm x 150mm x 150mm. Compressive strength is recorded for 28 days of normal curing followed by curing in 2.5% and 5% solution of Acid.

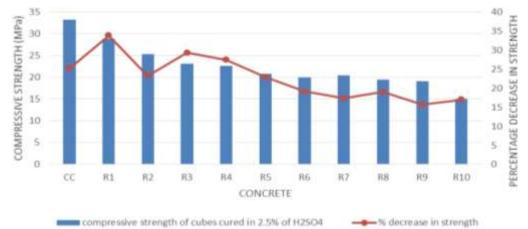


Fig. 10: Compressive strength of cubes of different types of concrete after curing in 2.5% solution of H<sub>2</sub>SO<sub>4</sub>

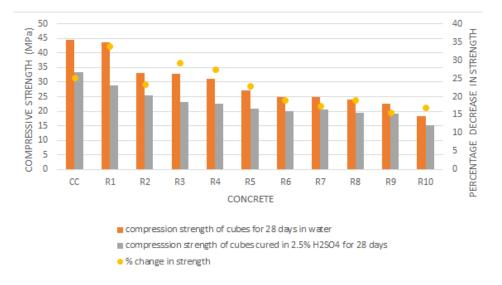


Fig. 11: Comparison of Compressive Strengths of normal concrete cubes and cubes cured in 2.5% H<sub>2</sub>SO<sub>4</sub> solution

Comparatively, more reduction in strength of conventional concrete and polyester resin concrete for 10% to 100% replacement of CA by polyester resin concrete cured in 2.5% solution of  $H_2SO_4$  is observed. The reduction for 10% to 100% variation of polyester resin is less than 35%. However, for 20%, it is a marginal decrease of 23.31%. The maximum decrease in compressive strength is observed for 10% replacement of CA by polyester resin concrete of 33.91%. Conventional concrete and polyester resin concrete cubes are affected most by sulphuric acid curing, and the strength decreases almost by 35%.

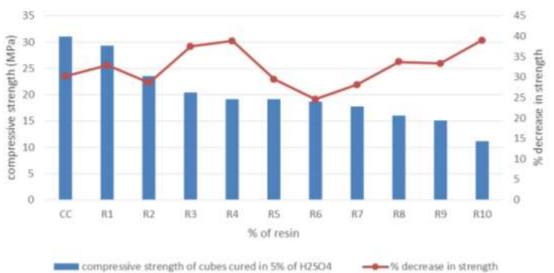
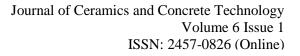


Fig. 12: Compressive strength of cubes of different types of concrete after curing in 5% solution of H<sub>2</sub>SO<sub>4</sub>



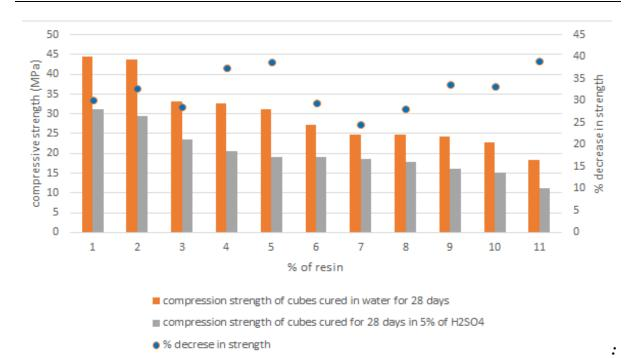
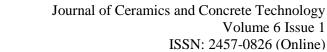


Fig. 13: Comparison of Compressive Strengths of normal concrete cubes and cubes cured in 2.5% H<sub>2</sub>SO<sub>4</sub> solution

Comparatively, more reduction in strength of conventional concrete and polyester resin concrete for 10% to 100% replacement of CA by polyester resin concrete cured in 5% solution of H<sub>2</sub>SO<sub>4</sub> is observed. The reduction for 10% to 100% variation of polyester resin is less than 35%. However, for 20%, it is a marginal decrease of 28.70%. The maximum compressive strength is decrease in observed for 10% replacement of CA by polyester resin concrete of 32.88%. Conventional concrete and polyester resin concrete cubes are affected most by sulphuric acid curing, and the strength decreases almost by 35%.

#### CONCLUSIONS

- 1. The water absorption of polyester resin is almost zero.
- 2. The polyester resin concrete is lighter compared to conventional concrete.
- 3. The polyester resin concrete with varying percentage of resin from 10% to 100% when cured in 2.5% and 5% solution of MgSO4 and NaCl for 28 days compared with conventional concrete, the compressive strength of polyester resin concrete reduces by less than 13%, it varies from 3.63% to 12.5%, shows a marginal decrease in





compressive strength when affected by sulphate and chloride attack.

- 4. The polyester resin concrete with varying percentage of resin from 10% to 100% and conventional concrete when cured in 2.5% and 5% solution of H2SO4 for 28 days. The compressive strength of polyester resin concrete compared with conventional concrete reduces by a maximum of 40% varying from 24.57% to 38.98%. The polyester resin concrete affects highly when cured in a solution of sulfuric acid.
- 5. It can be a good alternative material for normal coarse aggregate.
- 6. The inherent properties of natural waste and industrial waste can be effectively utilized in increasing the strength of concrete efficiently instead of destroying its useful inherent properties. Also, intern reducing the problem of disposal.

#### REFERENCES

I. Williams F.N, Ijigah E.A Anum, Isa R.B and Obanibi, "Suitability of palm kernelshell as coarse aggregate in lightweight concrete production". Civil and Environmental Research ISSN 2224-5790 (Paper) ISSN 2225-0514. Vol.6, No.7, 2014.

- II. Daniel Yaw Osei, Emmanuel Nana Jackson. "Experimental Study on Palm Kernel Shells as Coarse Aggregates in Concrete." International Journal of Scientific & Engineering Research, Volume 3, Issue 8, August-2012 1 ISSN 2229-5518.
- III. Vikas M, Tripathi and Amarnath Reddy. "Study On use of Polyester Resin as coarse aggregate in concrete". International journal of earth sciences and engineering ISSN 0974-5904, Volume 08,
- Mandavi H., Srivastava V., and IV. Agarwal V., "Durability of Concrete with Ceramic Waste as Fine Aggregate Replacement". Journal International of Engineering and Technical Research (IJETR) ISSN: 2321-0869 (O) 2454-4698 (P), Volume-3, Issue-8, August 2015.
- V. Chi Sun Poon and Dixon Chan."use of recycled concrete aggregates and crushed clay brick as unbound road subbase".Vol.15,3 may 2007
- VI. Mohammad Abdur Rashida, et al. "Properties of higher strength



concrete made with crushed brick as coarse aggregate". IEB, Vol.14, received on 14, 2008.

- VII. Sekar, M., "Partial Replacement of Coarse Aggregate by Waste Ceramic Tile in Concrete" International Journal for Research in Applied Science & Engineering Technology. Issue III, March2017 IC Value: 45.98, ISSN:2321-9653.
- VIII. Muhammad, A., "Ceramic tiles waste as concrete aggregates partial replacement for concrete production" (2014). Concrete". Materials and Structures DOI 10.1617/s11527-010-9616-6 21 April 2010.
  - IX. IS: 456-2000. "Indian standard Plain and reinforced concrete code of practice", Bureau of Indian standards
  - X. IS: 10262-2009. Indian standard recommended guidelines for "concrete mix design -code for practice", Bureau of Indian standards
  - XI. IS: 516-1959. Indian standards "Method of tests for strength of concrete", Bureau of Indian standards
- XII. IS: 12269-1987, "Specifications for53 grade ordinary Portland

cement". Bureau of Indian standards

XIII. IS: 383-1970. "Specifications for coarse and fine aggregate from natural source for concrete". Bureau of Indian standards